



CTE Overview September 2011



National CTE Vision- Transformation Game Changers

- Scaling up high impact programs of study
- Promoting employability skills for all students- stackable credentials
- Remaking the accountability system



Student CTE Participation 2009-2010

Level	Participants	Concentrators				
Secondary	101,133	49,068				
Postsecondary	80,140	17,013				



CTE Programs and Programs of Study

Shared between secondary and postsecondary

216 High Schools	693 programs					
17 Community Colleges	525 AAS programs 721 Certificate programs					

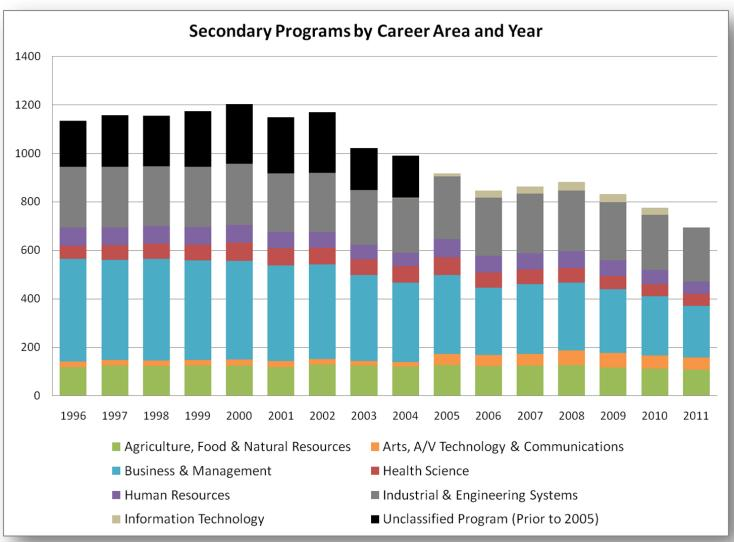


Oregon's 6 Career Areas-124 Focus Areas

Career Area	2011 Secondary Programs	2011 Postsecondary Programs			
Agriculture, Food & Natural Resource Systems	108	84			
Arts, Information & Communications	50	47			
Business & Management	212	276			
Health Sciences	51	164			
Human Resources	51	181			
Industrial & Engineering Systems	221	494			

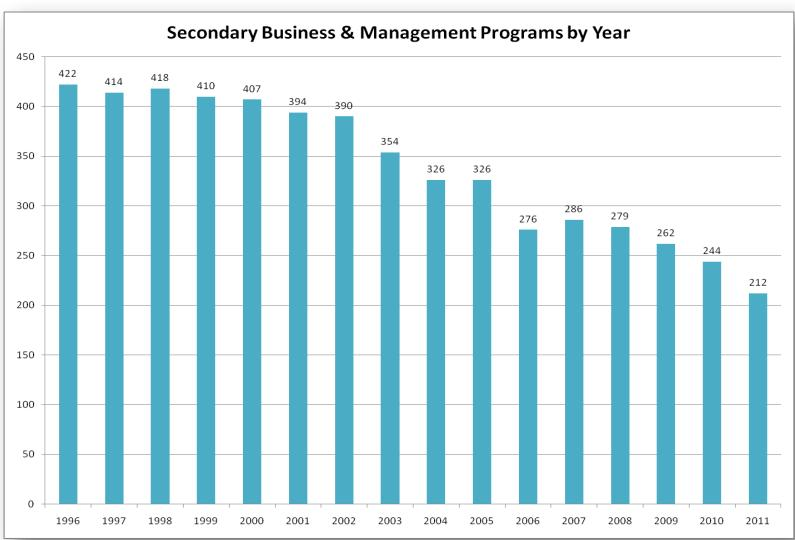
Oregon Department of Education
Oregon Department of Community Colleges & Workforce Development
Bureau of Labor and Industries
September 2011



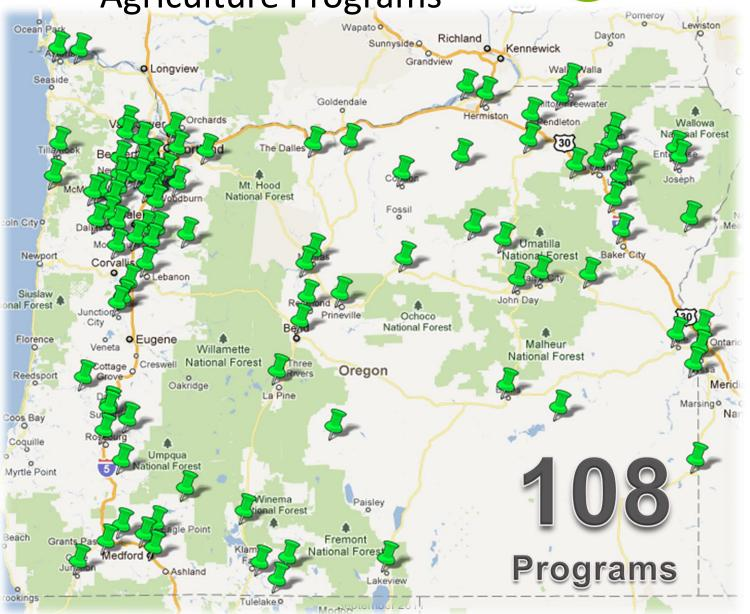


Oregon Department of Education
Oregon Department of Community Colleges & Workforce Development
Bureau of Labor and Industries
September 2011

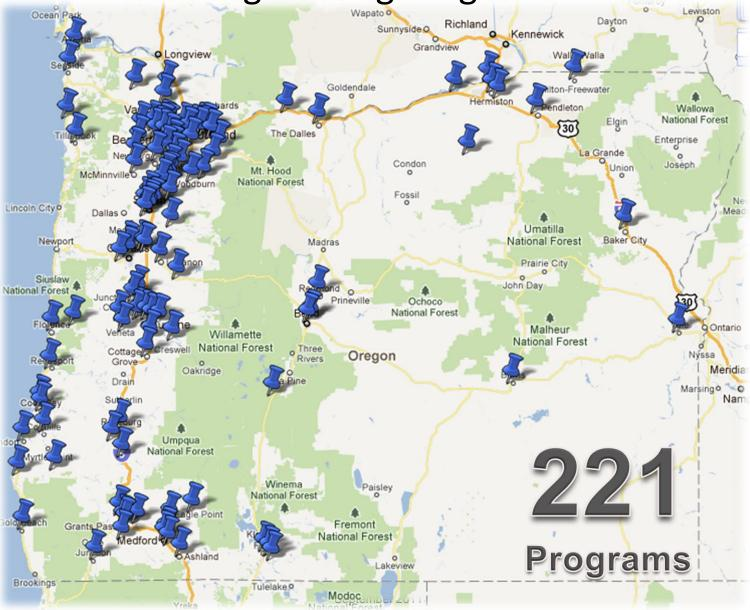




Agriculture Programs



Industrial & Engineering Programs



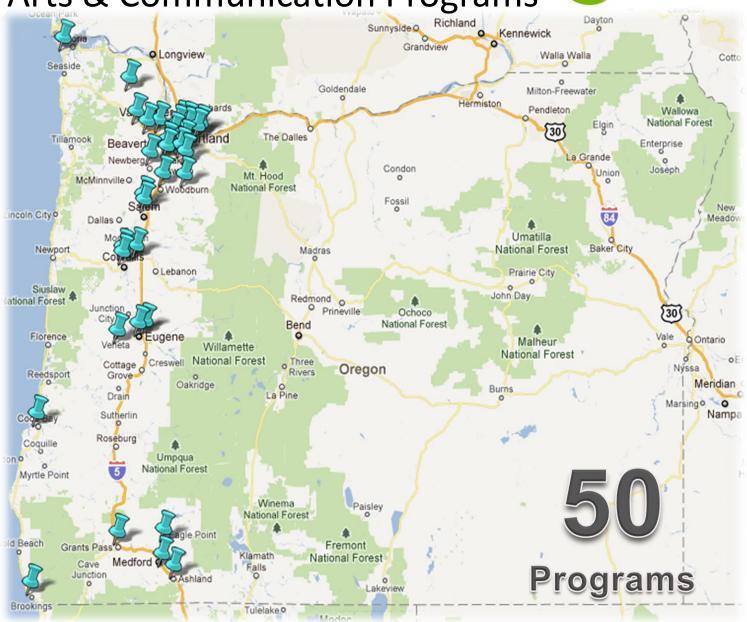
Human Resources Programs



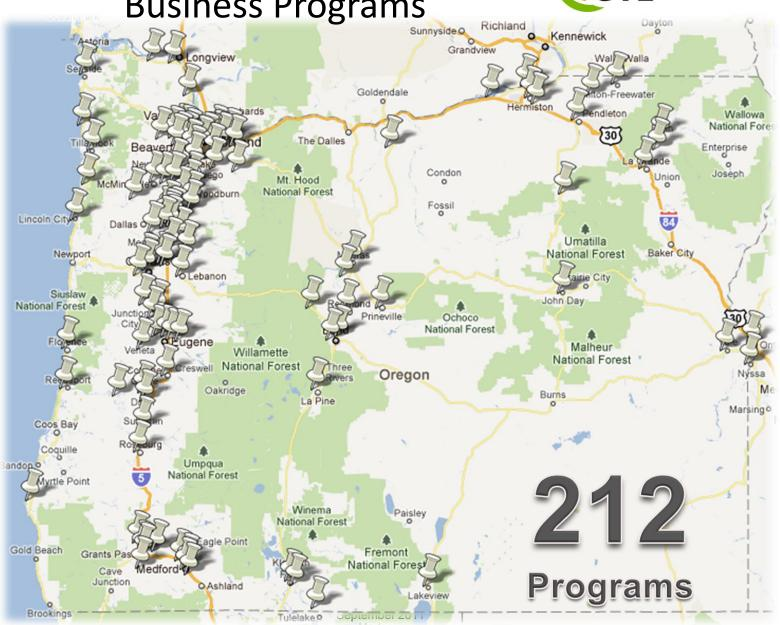
Health Occupations Programs



Arts & Communication Programs



Secondary Business Programs



Oregon Community College Perkins Outcome Measures

2009-10 Academic Year

Community College	1000	1P1 echnical Skill Attainment		1P2 ademic Skill Attainment	C	2P1 Credential, ert., Degree Completion		3P1 etention or Fransfer in Education		4P1 Student Placement	P	5P1 Non-trad articipation		5P2 Non-trad Completion	
State Adjusted Level of Performance (target)		95.00%		92.75%		44.00%		66.23%		76.00%		19.40%		56.01%	
	M	let or exceeded	targe	et () W	ithin 5% below	targe	t	M	ore than 5% b	elow ta	arget			
Blue Mountain	9	91.04%	9	88.44%	0	100.00%		78.57%	0	72.86%		19.69%		100.00%	
Central Oregon	0	94.74%		93.62%	0	50.00%		78.14%		77.21%		19.47%		65.71%	
Chemeketa	0	93.48%	0	90.18%	0	74.24%		65.07%	0	71.94%		21.51%	0	65.08%	
Clackamas		96.74%	9	92.73%	0	23.96%		67.65%		79.38%	0	18.51%		42.65%	
Clatsop	9	90.51%	0	85.29%	0	59.66%		68.85%	0	69.05%		14.16%	0	61.11%	
Columbia Gorge	0	100.00%		98.77%	•	81.05%		64.52%	0	60.47%	0	10.65%		81.82%	
Klamath		95.00%	9	89.46%	9	38.10%		76.24%	0	60.00%		39.39%	0	22.22%	
Lane		95.16%		95.09%	(4)	37.17%		77.67%		77.38%		18.90%	0	52.73%	
Linn-Benton	0	93.77%	0	90.82%	0	51.38%	0	64.98%		78.61%	0	17.54%	0	46.58%	
Mount Hood	0	94.66%	0	90.92%		51.21%		78.92%		76.26%		16.60%		69.49%	
Oregon Coast		100.00%		97.22%	0	90.91%		70.00%	0	80.95%	0	11.27%		100.00%	
Portland		97.58%		95.67%	0	64.90%		76.50%	0	69.83%		23.86%		65.93%	
Rogue		97.03%		94.69%	0	52.98%		71.51%	0	77.48%		27.57%		84.62%	
Southwestern	0	94.62%	9	88.58%	0	49.15%		73.79%		78.46%		13.03%	0	52.94%	
Tillamook Bay		96.77%		96.77%	0	100.00%		66.67%		0.00%		31.58%		100.00%	
Treasure Valley		96.23%	0	87.30%	0	43.52%		80.16%		26.67%	0	19.02%		47.37%	
Umpqua	0	92.90%		87.78%	9	60.34%		75.66%	0	71.43%	9	15.59%		71.43%	
State-wide		95.12%		92.36%		51.75%		73.98%		73.21%		19.94%		60.22%	

Source: Department of Community College and Workforce Development



Partnerships

- Mount Hood Community College collaboration between the Center for Advanced Learning and Mt. Hood CC's Integrated Media program
- The Clackamas Academy for Industrial Sciences (CAIS) partnership with Clackamas Community College where it will be housed beginning academic 2011-2012.





HB 3362 CTE Revitalization Grant



HB 3362 – Who Qualifies

- School Districts
- Education Service Districts
- Public Schools
- Public Charter Schools
- Combinations



HB 3362 – Purpose

- Collaboration between education and employers
- Develop or enhance a technical education program of study
- Expand professional growth and career opportunities for students



HB 3362 – Purpose

- Meet workforce needs in high wage and high demand jobs
- Support achievement of the high school diploma



HB 3362 – Priorities

- Diverse number of students
- Diverse geographic locations
- Committed collaboration from business, industry, labor or education providers



HB 3362 – Financial Resources

- \$2,000,000 appropriated by Legislature
- 95% for grants.
- 5% for administration
- Funds must by used by June 30, 2013





Statutes, Rules, RFP

SUSTAINABLE WORKFORCE
ECONOMIC DEVELOPMENT

STUDENT SUCCESS

RELEVANCE # ENTREPREN



HB 3362 – Making It Happen

- HB 3362 provides the basic outline
- Rules provide the long-term details
 - Temporary
 - Permanent
- RFP provides implementation plan



CTE Revitalization Grant Timeline

Sept. 2011	Taskforce Meeting
Oct. 2011	State Board to approve Temporary Rules
Nov Dec. 2011	RFP available
Feb March 2012	Grants reviewed and funds awarded





CTE Programs of Study

FIGHER SHELEVANCE BELEVANCE BELEVANCE BELEVANCE BELEVANCE BELEVANCE BRADUATION SHELEVANCE BELEVANCE BELEVA

RATES

AKING AKING FFERE

S HIGH-DEMAND

rld-class 🖁

SKILL

国自集員等 (表) ANSFORMING EXPEC TONS 2 F RE

CAREER ADINESS

STU

TUDENT SUCCES



CTE Programs of Study

- Standards and Content
- Alignment and Articulation
- Accountability and Evaluation
- Student Support Services



CTE Program of Study Priorities

- Aligning standards and skills to B&I standards
- Increasing opportunities for accelerated learning
- Seamless, non-duplicative learning –secondary to postsecondary
- Increasing experience-based learning opportunities





Diploma



Diploma Requirements

- 24 credits
- Math, Science, Language Arts, Social Studies,
 Physical Education, Health
- Second Language, Arts, CTE
- Essential Skills
- Personalized Learning



Diploma Implementation

- District chooses implementation model
- Implementation models and CTE
 - CTE supports the mission of preparing students for next education steps
 - CTE is the focus to prepare students for careers which require education beyond high school





...and the work begins